# **AP One**



# Fast, Secure and Manageable Enterprise Wireless for Every Environment



the super tough AP One Flex, the AP One series offers fast, secure, long-range Wi-Fi that goes wherever you do.

AP One In-Wall

AP One Enterprise

# All-Weather Enclosure

# Rugged Electronics

# Central Reporting & Management

# InControl<sup>2</sup>

Setup. Manage. Report. InControl 2 Cloud Management

# **AP Controller**

AP Controller with Peplink Balance Multi-WAN Routers



### Go the Distance.

Our exclusive signal-boosting technology virtually eliminates dead spots and dropouts. You get full transmit power across all channels, unmatched range and reliability with less equipment and less management effort.

# Go for Easier AP Management.

It's simple to configure AP One series access points wherever you work. For onsite management, you have complete control and comprehensive reporting from any Peplink Balance/MAX# router. And with InControl 2, our cloud management solution, you get real-time client lists and bandwidth activity, plus a handy device snapshot, all from any device running a supported web browser.

# Go Wireless Anywhere.

Indoors or outdoors, there's an AP One access point for any job.

### **AP One Flex**

The AP One Flex features an IP55 all-weather enclosure and provides seamless coverage over large areas.

### **AP One Rugged**

Housed in tough metal enclosures and easy to integrate with the rest of your network, the AP One Rugged set the standard for high-performance, low-maintenance indoor Wi-Fi.

#### **AP One In-Wall**

The AP One In-Wall mounts on a standard electrical outlet box for installations without big boxes or nests of wires.

#### AP One AC mini

Compact and capable, the AP One AC mini delivers true AP One power in a palm-sized package that fits in your pocket.

#### **AP One Enterprise**

Powered by PoE, the AP One Enterprise has 3x3 MIMO dualradio Wi-Fi transmits wireless data at up to 1750Mbps. You can mount it directly to the ceiling at office.

<sup>\*</sup>MAX routers include MAX 700 & HD series only.

# For Education – Setup, Manage, and Monitor Campus Wi-Fi from Your Peplink Balance/MAX#



- AP One Flex can deliver guest Wi-Fi while connecting Ethernet-enabled devices, such as surveillance cameras
- Web blocking keeps your students and staff out of unwanted websites and help them stay away from distraction
  - Get detailed access point usage reports anytime, right from your Balance 2500









AP One Rugged

Featuring a rugged metallic enclosure that is both desktop- and wall-mount friendly, the AP One Ruggged are ideal for large indoor areas requiring multiple access points

Provision campus-wide Wi-Fi with the Balance 2500's built-in **AP Controller** 



2

Mountable in standard US or EU/worldwide single-gang wall jacks, AP One In-Wall is a perfect fit for lecture halls and classrooms

\* Requires 48V Pepwave passive PoE input, available separately.

AP Controller is a software-based AP management tool for Balance and selected MAX routers. It lets you manage your entire wireless network, with AP One and AP Pro, from your Balance or MAX router. Visit peplink.com/ap-controller for details.

### **Features**

### Network

Bridge Mode Router (NAT) Mode Wireless Distribution System (WDS) Support for PPPOE, Static IP, DHCP Management VLAN Spanning Tree Protocol

#### Radio

Multiple SSID Auto Channel Selection Transmit Power Adjustment Neighbor AP Detection

#### **Client Managment** Per SSID

VLAN with QoS (802.1p/802.1Q) Bandwidth Control MAC Address Filtering Layer 2 Client Isolation Limit on Max. Number of Client

#### Per Client

VLAN with RADIUS VLAN with VLAN Pool Bandwidth Control Multicast Filter IGMP Snooping/Multicast Enhancement

#### **AP Security**

Open, WEP 802.1X with Dynamic WEP WPA2-Personal WPA2-Enterprise WPA/WPA2-Personal WPA/WPA2-Enterprise

# **Complete VPN Solution** PepVPN

Site-to-Site VPN 256-bit AES Encryption Pre-shared Key Authentication

#### **Captive Portal**

By InControl By Peplink AP Controller

#### **Device Management**

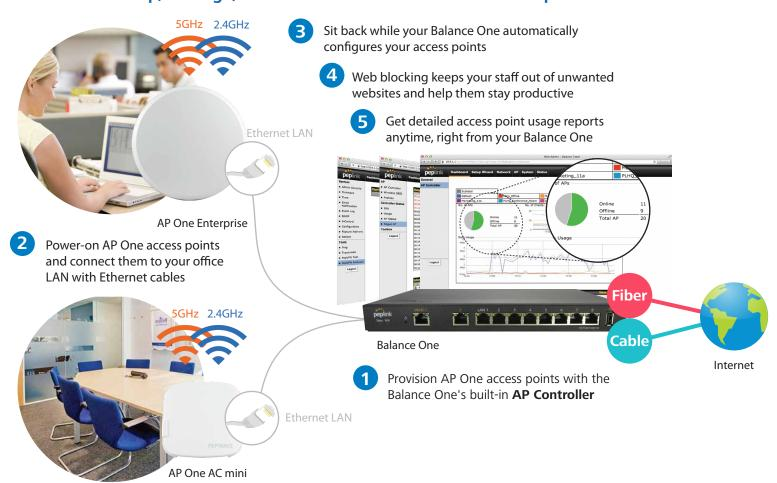
Web Administrative Interface InControl Cloud Management Peplink AP Controller SNMP v1, v2c and v3

### Certification

FCC, CE, RoHS

# **Applications**

# For SMBs - Setup, Manage, and Monitor Office Wi-Fi from Your Peplink Balance/MAX\*



# For Hospitality – Offer Guest Hotspots Complete with Captive Portals



<sup>\*</sup> Requires 48V Pepwave passive PoE input, available separately.

# Specifications

-	AP One AC Mini	AP One Rugged	AP One Enterprise	AP One In-Wall	AP One Flex
Product Code	APO-AC-MINI	APO-RUG	APO-ENT	APO-AGN2-IW-US/APO-AGN2-IW	APO-FLX
Ethernet Port	1x GE	2x GE	2x GE	1x FE Uplink 4x FE	2x GE
Wi-Fi Standard	Simultaneous 802.11ac/a/n and 802.11b/g/n	Simultaneous 802.11ac/a/n and 802.11b/g/n	Simultaneous 802.11ac/a/n and 802.11b/g/n	Simultaneous 802.11a/n and 802.11b/g/n	Simultaneous 802.11ac/a/n and 802.11b/g/n
Data Rates	2x2 MIMO 2.4 GHz: 300Mbps 5GHz: 866Mbps	3x3 MIMO 2.4GHz: 450Mbps 5GHz: 1300Mbps	3x3 MIMO 2.4GHz: 450Mbps 5GHz: 1300Mbps	2x2 MIMO 2.4 GHz: 300Mbps 5 GHz: 300Mbps	2x2 MIMO 2.4 GHz: 300Mbps 5 GHz: 866Mbps
Recommended Concurrent Users Per Radio	60	60	60	60	60
SSID Per Radio	16	16	16	16	16
Transmit Power	2412 – 2472 MHz: 23dBm 5180 – 5825 MHz: 17dBm	2412 – 2472 MHz: 24dBm 5180 – 5825 MHz: 22dBm	2412 - 2472 MHz: 24dBm 5180 - 5825 MHz: 23dBm	2412 – 2472 MHz: 17dBm 5180 – 5825 MHz: 17dBm	2412 - 2472 MHz: 26dBm 5180 - 5825 MHz: 26dBm
Included Antenna	Built-In Omni Antenna Antenna gain: 2dBi for 2.4GHz, 4dBi for 5GHz	2x Dual-Band Omni Antenna Antenna gain: 3dBi for 2.4GHz, 5dBi for 5GHz	Built-in Omni antenna Antenna gain: 3dBi for 2.4GHz, 4dBi for 5GHz	Built-In MIMO Omni Antenna Antenna gain: 2dBi for 2.4GHz, 4dBi for 5GHz	Built-In MIMO Directional Antenna Antenna gain: 6dBi for 2.4GHz, 9dBi for 5GHz
Antenna Connector	N/A	2x RP-SMA Connectors	N/A	N/A	N/A
Enclosure	Plenum-rated, Indoor Plastic	Ruggedized Metal	Plenum-rated, Indoor Plastic	Plenum-rated, Indoor Plastic . Mounts Into Standard US/EU Single Gang Wall Jack	Waterproof IP55 Outdoor
Weight	0.33 pounds 150 grams	0.93 pounds 420 grams	0.57 pounds 260 grams	0.37 (US) / 0.34 pounds 170 (US) / 155 grams	1.15 pounds 520 grams
Power Input	AC Input 100V – 240V, DC Output 12V, 802.3af PoE (Injector Not Included)	AC Input 100V – 240V, DC Output 12V, 802.3af PoE	802.3af PoE (Injector Not Included)	48V DC Connector 802.3af/802.3at PoE	Pepwave Passive PoE: 24V DC
Power Consumption	12W (max.)	13W (max.)	13W (max.)	15W (max.)	25W (max.)
Operating Temperature	23° - 113°F -5° - 45°C	-4° – 149°F -20° – 65°C	23° - 113°F -5° - 45°C	-4° – 104°F -20° – 40°C	-40 - 122°F -40 - 50°C
Humidity	15% – 95% (non-condensing)				
Certifications	FCC, CE, RoHS				
Warranty	1-Year Limited Warranty				

#### **AP One AC Mini**



3.9 inches/98 mm



(PoE Input)



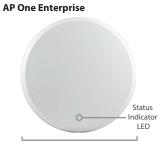
5.8 inches/147 mm

110 Punch Down

Block Port (PoE Input)



AP One InWall (US)



6.8 inches / 173 mm



100/1000M Ethernet Port (PoE Input)



10/100M Ethernet

Port (PoE Input)

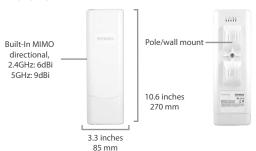
4.6 inches/ 115 mm



48V DC Connector Ethernet Pass Through for Digital PBX

1.5 inches / 38 mm





802.3af PoE output



4x 10/100M **Ethernet Port** 



for IP55 Outdoor Products ^

Accessory - Wall/Pole Mount with Ball Joint

(screws not included)

^ Available separately.



